About UJEP Urban mobility research



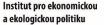
Hana Brůhová Foltýnová Radomíra Jordová

WINSPIRE meeting | Trondheim, 26 - 28 February 2019







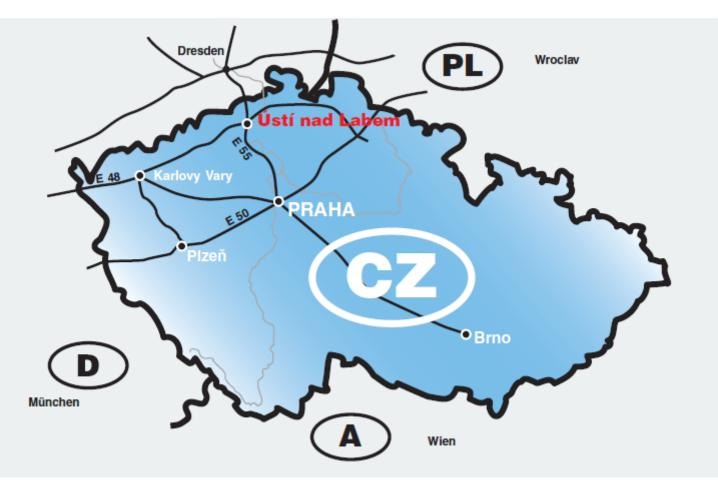


UNIVERZITA J. E. PURKYNE V USTI NAD LABEM





Ústí nad Labem



https://prezi.com/dw_j-7_anwcz/faculty-of-social-and-economicstudies/?utm_campaign=share&utm_medium=copy/?utm_campaign=share&utm_medium=copy7



UJEP

- 1954 Pedagogic high school
- 1991 transformation to UJEP: 3 faculties
- 2019 developing UJEP: 8 faculties, nearly 8,5 thous students, more than 800 staff (400 academic)



About FSE UJEP

- Founded 1991
 - economics and management
 - economic policy
 - public administration, regional development
 - social work
- 3 research institutes
 - IEEP (<u>www.ieep.cz</u>)
 - Research group on

Transport and regional development





Urban mobility research

- New and dynamic team
- Multidisciplinary approach, emphasise on social sciences
 - Transport planning and policy
 - Transport economics
 - Geography, demography
 - Statistics and transport modelling
 - Sociology, psychology
- A close cooperation with the city of Ústí
- Cooperation with other cities and their networks, regional bodies, ministries
- International cooperation



Research topics

- Transport policy and planning
- Mobility management
- Monitoring and evaluation of policies and measures
- Transport regulation
- Support of non-motorized transport
- Transport behaviour and transport behaviour changes
- Transport and Environment / Public health
- Smart City





Future plans

- Behavioral lab
- New university course for master students on urban mobility planning, involving the topic in other courses, e.g. case studies on sustainable mobility planning/governance in management studies
- Mobility plan for the University campus
- Carpooling at the university
- Further research topics:
 - Mobility management for different cities, regions, companies and other bodies
 - How to better integrate regional transport
 - Transport behaviour of specific target groups
 - Transport behaviour surveys (harmonisation of methodology)
 - Harmonisation of some common transport indicators (modal split, ...)



- Smart City Smart Region Smart Community
- 2018 2023
- Research on potential of various Smart measures to change transport behaviour
- Several case studies
 - Car-pooling
 - Car-sharing
 - On-line trip planners, real-time information in PT, e-government
- Several surveys and data collections, repeated cross-section data
- Global impacts multimodal transport model



Strategic tools for support to municipal decision-making on sustainable transport

- April 2018 June 2021
- Focus on
 - Barriers in strategic municipal planning (sustainable mobility)
 - Decision-making on transport measures
 - Monitoring and assessment (before and after) of sustainable urban mobility tools

• Main project outcomes:

- Certified methodology for cities for monitoring and evaluation of sustainable urban mobility tools
- Web-based application on impacts of transport measures in urban areas
- Book for cities' employees on evaluation



Methodology and sample characteristics

- Structured interviews on governance (45)
 - FG + snowball sampling
- Questionnaire on evaluation praxis (70 answers, more than 50 Czech cities)

Characteristics	
City politicians	11
Municipal authority representatives	11
City-run public transport authority representatives	3
Ministry representatives	4
Consultants, transport experts, academia	5
Non-governmental organization representatives	4
Representatives of companies offering new mobility	
services for cities	6
Journalists	1

DIVISION OF RESPONDENTS BY THEIR AREA OF ACTIVITY



Qualitative analyses

Planning	Implementation	Evaluation
Complicated permitting processes (in the case of infrastructure projects)	Legislation (purchase of building sites) in the case of infrastructure projects	Unconcern of politicians and administrative staff
Willingness of politicians to support measures	Complicated and problematic tendering processes	Missing data
Missing agreement among politicians	Change of local governments during implementation	Concern about data interpretation
Low acceptance by the public	Communication with the public	Lack of funds to collect data and analyse them
Complicated communication of involved actors	Missing experts at city level	Missing experts at city level
Missing experts at city level	Financial (lack of funds)	
Underestimation of planning (poor documentation quality)		






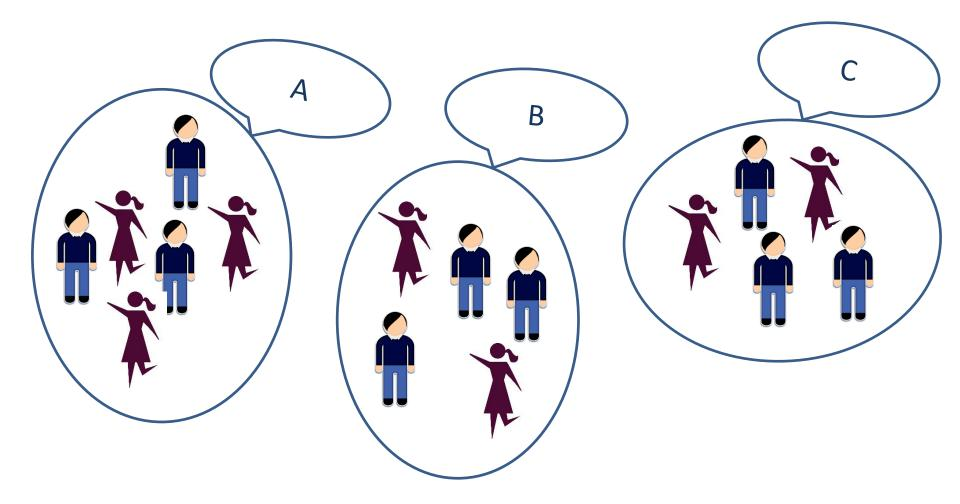


Q method

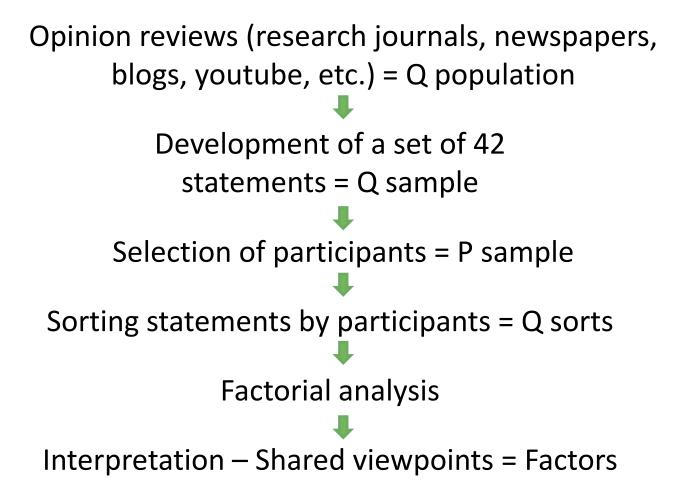
• William Stephenson (The study of behavior; Qtechnique and its methodology, 1953)

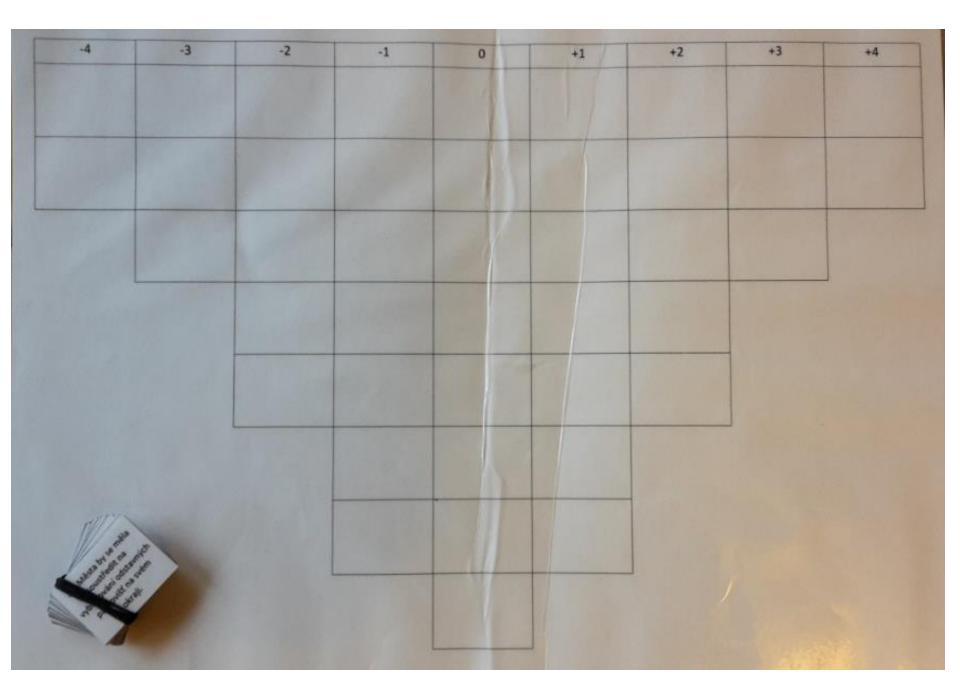


Shared viewpoints



Q method





						+2	+3	+4
			-1	0	+1	72		23) Chūze a cyklistika
-4 42) Pro rozvoj ekonomiky vyspěhých zemí je nezbytný	andporovat cykinsty pro	viastnictví a používá	a 13) K omezování á, individuální a automobilové dopravy ní je nutné lidi motivovat		27) Město by mělo omezit nákladní dopravu všemi dostupnými prostředky.	21) Naklady na cestu automobilem by měly být vyšší než na stejnou cestu hromadným dopravním prostředkem.	32) Přechodu k ekologičtější dopravě přispějí spiše pozitivní vzory (např. známé osobnosti jezdicí elektromobily/na kole) než politická opatření.	po městě představu především pro krátk cesty zdravou a příjemnou alternativ
další růst IAD 12) Ve městě není nutné měnit stavající dopravní chování pro snížení dopadů dopravy na	každodenni dojižděni. 39) Současný stav dopravy ve městě je vyhovující a není potřeba ho zásadním apůsobem měnit.	7	26) Nemělo by se sankcionovat druhé auto v rodině.	6) Měli bychom podporovat zahušťování výstavby.	7) Musime klást důraz ne spolupráci s okolními obcemi při zajštění dopravní obslužnosti tak, aby byla v maximální míře využita hromadná doprava.	9) Nákladní automobily by měly být omezovány podle jejich vlivu na životní prostředi.	40) Každý by měl začít od sebe a používat častěji hromadnou dopravu.	 Společnost by mět zajistit kvalitní alternati pro ty, kteří nevlastir automobil, aby mět srovnatelné možnati mobility.
Bwotni prostředi.	30) Rychlost přepravy ve městě je důležitější, než vliv na životní prostředí.	36) Snížení jizdného MHD, které vede k prohloubení ztráty dopravního podniku, může udělat jen populista nebo zelený ideolog.		16) Město se musí rozvíjet investicemi do nové dopravní infrastruktury.	34) Dopravní politiku je potřeba přizpůsobovat stárnutí populace.	18) Pro nákladní dopravu by měla platit jasná, jednoduchá a stabilní pravidla, na kterých se politici domluví se zástupci soukromé sféry	umožňuje pohybovat se po městě svobodně a bý	6 10 C-
L		41) Bez vlastnictvi automobilů se nelze obejít.	31) Neměli bychom dělat zásadní změny v dopravní politice bez celospolečenské shody.	25) Chci město, kde malé obchody nejsou nahrazovány velkými komerčními centry.	4) je třeba zajistit dostupnost hromadné dopravy pro všechny skupiny obyvatel i za cenu významných regulačních zásahů.	29) Cyklisté by měli mí vlastní infrastrukturu všude, kde je to možné, a ne ji sdílet s automobily.		ر میں پ
		17) Zásobování ve městě je čistě táležitost soukromých dopravců. Veřejný sektor by se ji neměl snažit ovlivňovat.	8) Je třeba zrušit dálniční známky pro osobní vozy. Už tak řidiči platí víc než dost na spotřební dani a DPH.	1) Pojďme cestou zkvalitňování, nikoli zlevňování hromadné dopravy.	11) Elektromobily či obdobné alternativní pohony by měly do roku 2030 tvořit aspoň polovinu všech osobních aut jezdicích ve městech.	35) Města by se měla soustředit na vybudování odstavných parkovišť na svém okraji.		
			5) Automobilová doprava ve městě je zbytečně omezována a zpomalována.	19) Děti ve věku do 12 let by neměly jezdit do školy na kole samy, i kdyby tam vedla bezpečná cyklostezka,	20) Město by se mělo postarat o to, aby občané potřebovali automobil k osobnímu využití co nejméně.			
		•	 Současné problémy dopravy ve městech ize řešit pouze výstavbou dostatečně kapacitní infrastruktury. 	15) Nákupní plochy v blížkosti dopravních uzlů hromadné dopravy se obejdou bez dostupnosti osobními automobily.	38) Zdaleka nejpohodlnější by mělo být cestování městskou hromadnou dopravou.			
				12) Zásadní problémy dopravy vyřeší moderní technologie.				

Results

• PQ method programme (Peter Schmolck, 2015)

• 3 shared viewpoints (factors)

• They describe 65 % of varialibity

Tak	51	e 4	1	- 5	Statements	and	scores	on 3	extracted	factors
2.000	~•				nuremenus	111111	200702	011 2	CALL REPORT	Jucie or 5

No.	Statements	1		Factor 2		3	
1	Let us take the path of public transport improvement, not price reduction.	0.45	19	0.78	12	0.00	2
2	Society should provide a quality alternative for those who do not own a car to enjoy						
3	comparable mobility options. Current urban transport problems cannot be solved by simply building sufficient	1.23	4	0.78	12	-1.58	1
1	infrastructure capacity. We need to provide availability of public transport for all categories of citizens even at the	-1.27	36	1.95	2	-0.37	1
4	costs of significant regulatory interventions.	0.75	14	0.36	25	1.39	
5	Car traffic in cities is pointlessly restricted and slowed down.	-1.51	41	0.49	28	0.56	
6	We should promote denser development rather than urban sprawl.	0.94	9	0.93	37	0.91	
7	We have to emphasise cooperation with neighbouring municipalities in provision of transport services with maximum utilisation of public transport.	1.62	1	1.77	3	0.17	;
8	Motorway vignettes for cars have to be abolished. Drivers pay more than enough through excise duty and VAT anyway.	-1.08	31	-2.06	41	0.47	
9	Goods vehicles should be restricted depending on their environmental impacts.	0.95	8	0.89	9	0.46	
10	Public transport should run faster than cars.	0.84	12	0.85	35	-1.58	
11	Electric cars or similar alternative drives should make up at least one half of all cars running in dties by 2030.	0.64	17	0.33	15	-2.23	
12	Modern technology will resolve the fundamental transport problems.	0.36	27	0.96	38	0.74	
13	People have to be motivated, not forced, to reduce single car use.	0.55	18	0.36	38	1.74	
14	Cycling is a hobby more than anything else, so that cities do not have to support cyclists in						
	everyday commuting.	-1.33	39	-1.4	40	1.12	
15	Shopping areas will good public transport services do not need large parking areas.	0.65	16	0.82	34	0.56	
16	The city has to develop through investment in new transport infrastructure. Urban deliveries are purely a matter of private hauliers. The public sector should not try	0.06	22	2.04	1	0.63	
	to influence them. Freight transport in cities should be subject to clear, simple and stable rules on which	0.84	30	0.41	26	-1.3	
18	politicians would agree with private sector representatives.	0.38	20	0.76	33	0.09	1
19	Children under 12 years of age should not bicycle to school on their own, even if there is a safe cycling trail.	0.63	28	-1.22	39	-1.1	
20	The city should take care that citizens need a car for private use as little as possible.	1.2	5	0.42	27	1.67	
21	The costs of a car trip should be higher than those of the same trip by public transport.	0.89	10	1.29	4	0.82	
22	Cities do not need a change in the current transport behaviour to reduce environmental impacts of transport.	-1.75	42	0.56	29	1.02	
23	Walking a cycling around the city are a health and pleasant alternative particularly for shorter trips.	1.49	2	1.12	6	-2.6	
24	Public transport will never be good enough to significantly reduce car ownership and use.			0.73			
25	I want a city where small shops are not replaced with large commercial centres.	-1.11	32		14	0.28	
26	A second car in a family should not be penalised.	0.66	15 26	0.98	7	0.28	
27	The city should restrict freight transport using any available means.	0.06	23	0.19	16	0.93	
28	Bicycling enables people to move around the city freely and be independent.	1.23	23	1.13	15	0.93	
29	Cyclists should have their own infrastructure wherever possible instead of sharing it with	1.43	3	1.15	2	0.00	
	cars.	0.37	21	0.11	19	0.65	
30	The speed of traffic in the city is more important than environmental impacts. We should not make any fundamental changes in transport policy without a society-wide	-1.32	38	0.86	36	0.37	1
31	agreement. A shift to environmentally friendlier transport will be better assisted by positive role	0.06	25	0.7	32	1.58	
32	models (e.g., celebrities using electric cars/bicycles) than by political measures.	0.05	24	0.67	30	0.28	
33	The public does not need to be involved in transport decision-making, as it makes the decision-making more complicated and lengthier.	-1.24	35	0.14	22	0.37	
34	Transport policy has to be adjusted to population ageing.	0.76	13	0.26	24	0.19	
35	Cities should focus on building incentive parking facilities at their edges.	0.95	7	0.01	21	0.19	1
36	A reduction in public transport fares, leading to deeper loss for the transport authorities, would only be made in a populist or green ideologist.	0.7	29	0.95	8	-1.02	1
37	Walking infrastructure does not need to be developed beyond its present extent.	-1.18	33	0.22	23	0.47	
38	Taking the public transport should be by far the most convenient way of travel.	0.99	6	0.16	18	0.09	1
39	The current state of transport in the city is satisfactory and there is no need to change it fundamentally.	-1.29	37	-2.24	42	0.54	
40	Everyone should start by themselves and use public transport more often.	0.84	11	0.78	13	1.02	
41	Car ownership is indispensable.	-1.18	34	0.06	20	0.75	
	Further growth in car traffic is essential for growing economies in advanced countries.				-	0.37	

Shared viewpoint I: "Public transport"

- Support of high-quality public transport
- PT = main mode competing with cars
- PT faster than cars
- Communities in the region should cooperate to secure a good connection and accessibility
- Regulation of car use
- Support car-free life in cities
- Cycling and walking alternatives to cars, but they are not perceived as those playing the main role as PT

Shared viewpoint II: "Transport infrastructure"

- PT will never be a mode really competing with cars
- Better transport infrastructure which can allow cars to run fluently, there should be enough parking spaces, etc.
- Cars can be substituted by walking and cycling for shorter distances
- It is good when people use PT, but they should not be pushed
- Build new and improve existing transport infrastructure to create conditions for sustainable mobility

Shared viewpoint III: "Motivate people, not push them"

- Against any regulation (above all, regulation of car ownership and use, but also freight traffic)
- Prefer motivation to regulation
- Do not see walking and cycling as alternative "full-fledged" modes of transport
- Cycling is perceived only as a leisure activity

Thank you for your attention!

Hana Brůhová Foltýnová

Faculty of Economic and Social Studies Institute for economic and ecological policy J.E. Purkyně University in Ústí nad Labem, Czech Republic

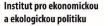
Email: hana.bruhova@ujep.cz

WINSPIRE meeting | Trondheim, 26 - 28 February 2019









UNIVERZITA J. E. PURKYNE V USTI NAD LABEM

